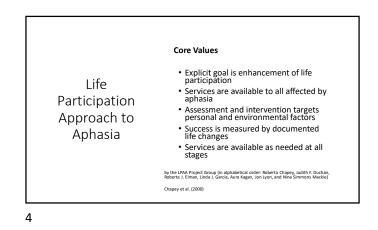
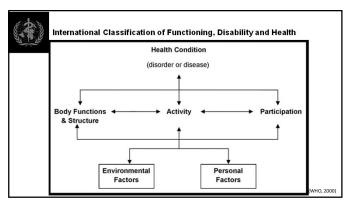
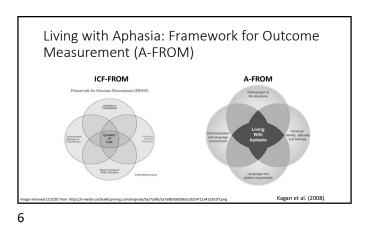
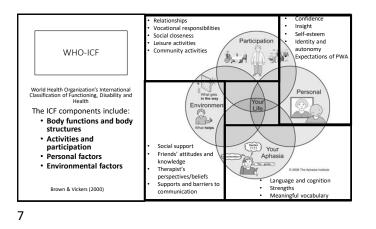


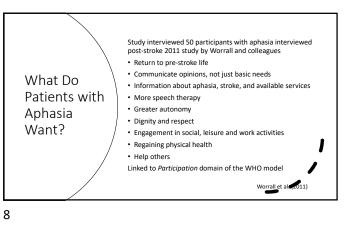
Aphasia Defined "Aphasia is a language problem that masks inherent competence and that has its most dramatic impact on conversational interaction (talking and understanding)... Without the ability to participate in conversation, every relationship, every life role, and almost every life activity is at huge risk. With additional reading and writing difficulties the impact is devastating." Kagan, A. & Simmons-Mackie, N.(2013). Changing the aphasia narrative. ASHA Leader, Nov 18, 6-8.

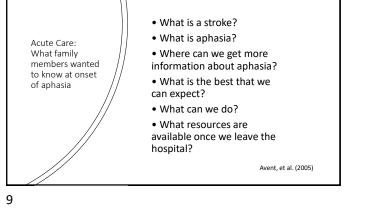


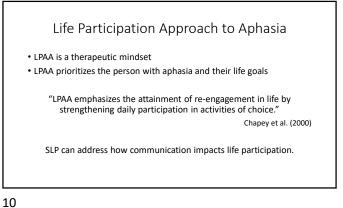


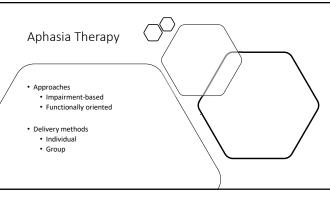










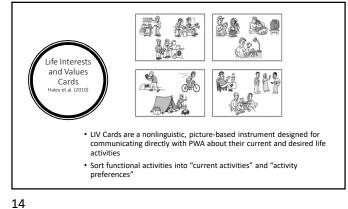


















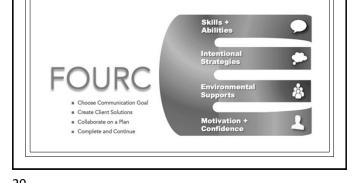


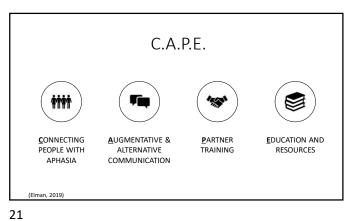







Functional Vocabulary Inventory	<ul> <li>Have familiar communication partners list off:</li> <li>People – family, friends, neighbors, doctors, individuals in the community</li> <li>Pets</li> <li>Places around town (e.g. Walgreens, Publix, barbershop, place of worship, gym)</li> <li>Restaurants</li> <li>Work history</li> <li>Education</li> <li>Hobbies</li> <li>Preferred food and beverages (breakfast/lunch/dinner, snack, dessert options)</li> <li>Medical</li> </ul>
---------------------------------------	---







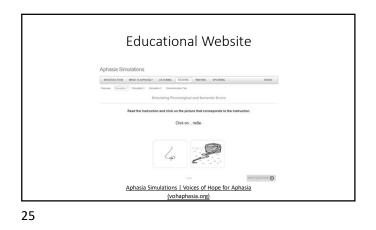




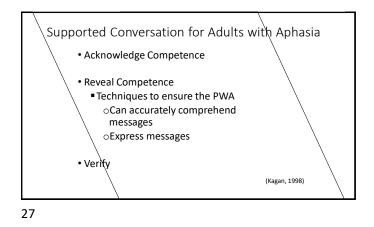


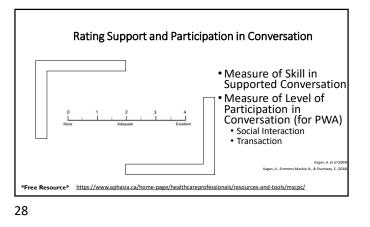

















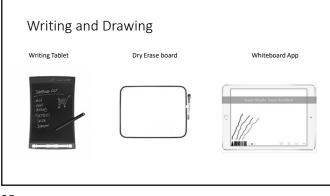





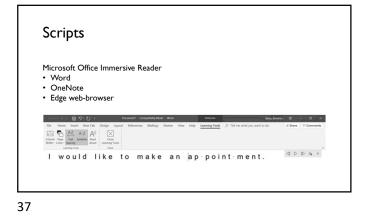






	No/Low-tech AAC in Aphasia
	• Drawing
	• Writing • Word lists
	Scripts     Communication book
	Communication boards     Picture dictionaries
	• Gesture (universal)
4	











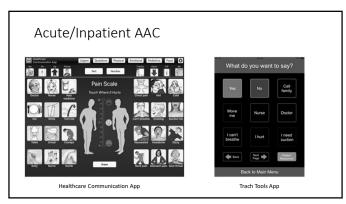


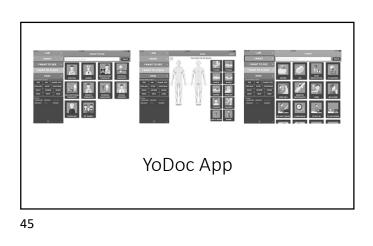


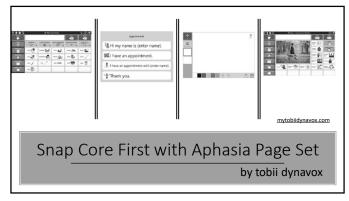




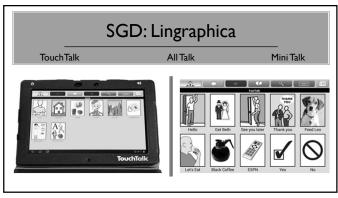


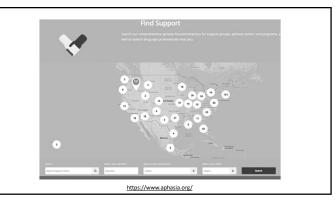


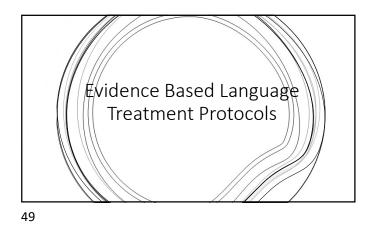












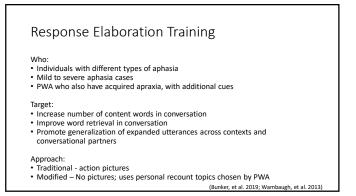






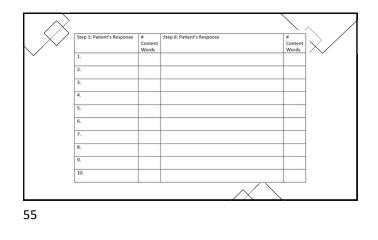





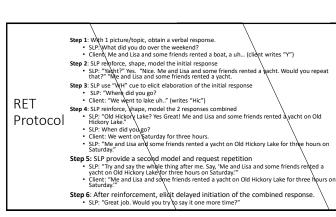





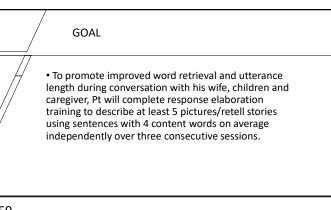
















## Verb Network Strengthening Treatment

## Who:


- Adults with aphasiaModerate-severe to mild aphasia.
- Fluent and nonfluent types of aphasia
- No worse than moderate apraxia or no worse than moderate cognitive challenges.

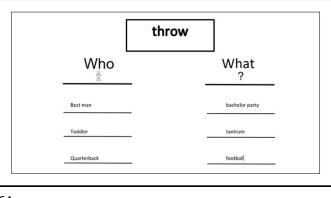
#### Target:

- Improved word-finding (spoken or written)
- Improved sentence production
- Improved conversation/discourse


(Edmonds et al. 2009)


62







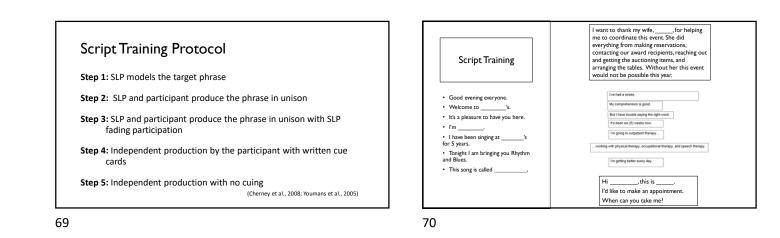
64

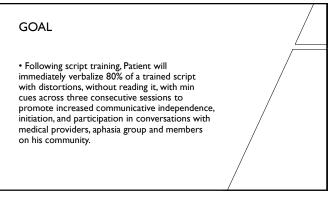


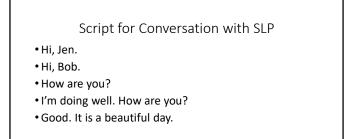












## Script for Conversation with a New Acquaintance


- Nice to meet you.
- Nice to meet you too.
- Where are you from?
- I'm from \_\_\_\_\_. Have you been there before?
- •\_\_\_\_
- Where are you from.
- Maryland. I live in Hermitage now.

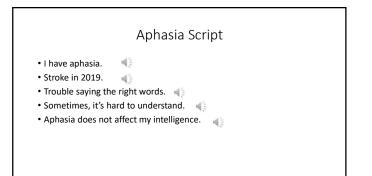
73


## Script for Introducing Self to Aphasia Group


- I am Bob Smith.
- Hi, Bob.
- My stroke happened in 2015.
- Really.
- I have been coming to group for two years.
- Great.
- I live in Hermitage.



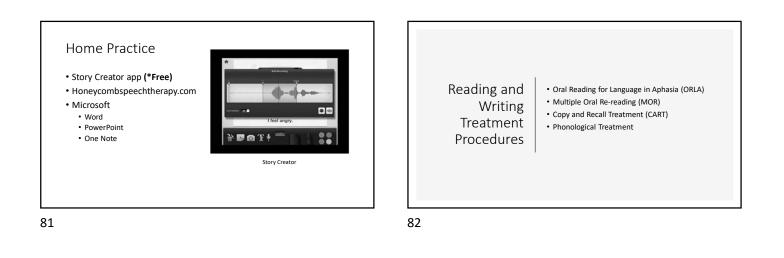


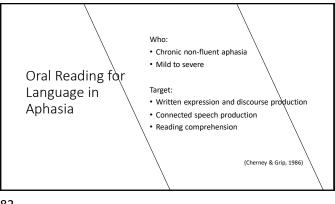





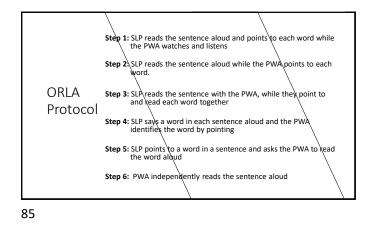


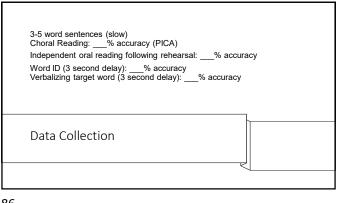
Snap Core First A Aphasia Page Se	
O     O	

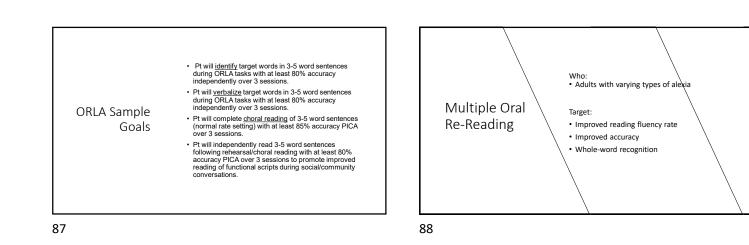








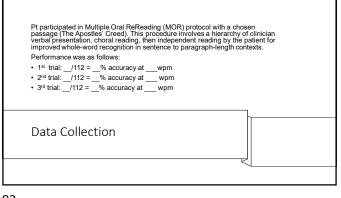










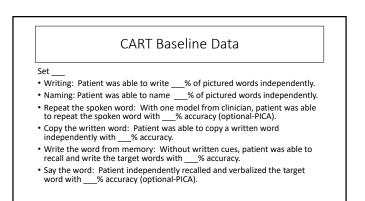








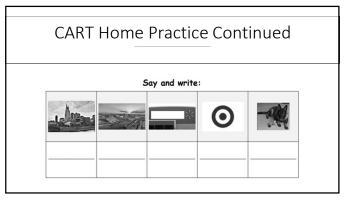




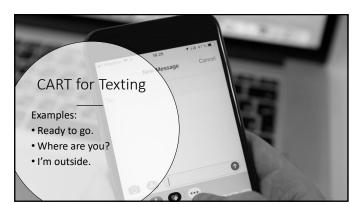


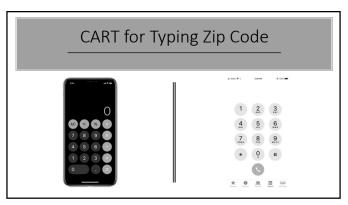


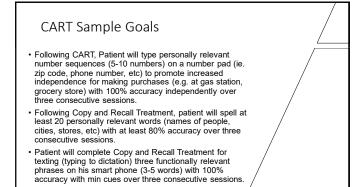


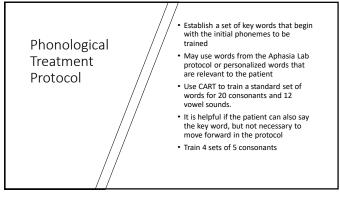














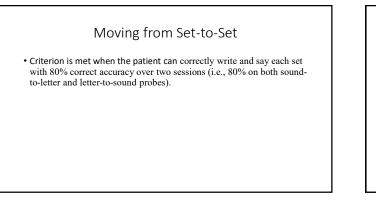
104











 Patient will <u>write</u> the target consonant <u>graphemes</u> of SET ONE of the phonological treatment program when provided with each phoneme with 80% accuracy over 2 sessions independently to promote improved oral reading skills and verbal ability.
 Patient will <u>verbalize</u> the target consonant <u>phonemes</u> of SET ONE of the phonological treatment program when presented with each grapheme with 80% accuracy over 2

sessions independently to promote improved oral reading skills and verbal ability.

Phonological


Treatment

Sample Goals

# Phonological Treatment Protocol

- Implement cueing hierarchy to train targeted graphemes/phonemes:
- 1. "Write the letter that makes the sound /p/." 1. If correct, proceed to the next sound.
  - 2. If incorrect, proceed to Step 2.
- "Think of your key word for /p/. Try to write your key word."
   If correct, say, "Yes, *pie* is your keyword. *Pie* starts with /p/. Underline the /p/ sound in *vie*."
  - 2. If incorrect, go to Step 3.
- Show picture and say, "Your key word for /p/ is *pie*. Write *pie*. Now underline the /p/ sound in *pie*."
   If incorrect, go to Step 4.
- Provide written model for key word. "Your key word is *pie*. Copy *pie*. Now underline the /p/ in *pie*."

109



110

	Home Exercise	es	Mon	Tues	Wed	Thur	Fri	Sat Sun
	TalkPath News	ne ticle						
	Zij	p code						
Home Practice Example	В	lentify uild						
	Comprehension Therapy	wollo						
	Apraxia 3	hrases						
	Speech Videos							
	Spelling Videos							
	Writing Therapy							
	Gr	lood rove						

111

### References

Allen, L., Mehta, S., McClure, A. & Teasell, R. (2012) Therapeutic interventions for aphasia initiated more than six months post stroke: A review of the evidence, *Topics in Stroke Rehabilitation*, 19:6, 523-535, DOI: 10.1310/tsr1906-523

Avent, J, Glista, S, Wallace S, Jackson, J. Nishioka, J., & Yeip, W. (2005). Family needs about aphasia. Aphasiology, 19, 365-375. As cited in Holland, Counseling in Communication Disorders text, pg. 166. Beeson, P.M. (1999). Treating acquired writing impairment: Strengthening graphemic representations. Aphasiology, 13, 367-386.

Beeson, P.M., Hirsch, F., & Rewega, M. (2002). Successful single-word writing treatment: Experimental analysis of four cases. Aphasiology, 16, 456-473-491.

Beeson, P. M., Rising, K., & Volk, J. (2003). Writing treatment for severe aphasia. Journal of Speech, Language, Hearing Research, 46, 1038-1060

Beeson, P.M. & Egnor, H. (2006). Combining treatment for written and spoken naming. Journal of the International Neuropsychological Society, 12, 816-827.

Berube S, Nonnemacher J, Demsky C, Glenn S, Saxena S, Wright A, Tippett DC, Hillis AE. (2019). Stealing Cookies in the Twenty First Century: Measures of Spoken Narrative in Healthy Versus Speakers With Aphasia. Am J Speech Lang Pathol. 28(1 Suppl): 321–329. Published online 2019 Mar 11. doi: 10.1044/2018\_AJSLP-17-0131

Bhogal S, Teasell R, & Speechley M (2003). Intensity of aphasia therapy, impact on recovery. Stroke, 34, 987-993.

#### 112

#### References

Brown, J. & Vickers, C. (2015). Are life participation goals reimbursable? ASHA Leader, Oct 20, 36-38. Bunker, L.D., Nessler, C., Wambaugh J.L. (2019). Effect size benchmarks for response elaboration training: A meta-analysis. American Journal of Speech-Language Pathology, 28, 247–258.

Chapey, R., Duchan, J.F., Elman, R.J., Kagan, A., Lyon, J., Mackie, N.S. (2000). Life participation approach to aphasia: A statement of values for the future. ASHA Leader, Feb 15 (3), 4-6

Cherney L, Merbitz C & Grip J. (1986). Efficacy of oral reading in aphasia treatment outcome. Rehabilitation Literature, 112-119.

Cherney LR. (2004). Aphasia, alexia and oral reading. Top Stroke Rehabil, 11(1), 22-36.

Cherney LR, Patterson J, Raymer A, Frymark T, & Schooling T (2008). Evidence-Based Systematic Review: Effects of Intensity of Treatment and Constraint-Induced Language Therapy for Individuals with Stroke-Induced Aphasia. J Speech Lang Hear Res, 51, 1282-1299.

Edmonds, L (2014). Tutorial for Verb Network Strengthening Treatment (VNeST): Detailed description of the treatment protocol with corresponding theoretical rationale. Physiology and Neurogenic Speech and Language Disorders, [24], 78-88 Elman RI & Bernstein-Ellis E (1999). The efficacy of group communication treatment in adults with chronic aphasia. J Speech Lang Hear Res, 42: 411-419.

Elman, R. (November, 2013). CAPE: Making Choices in Aphasia Intervention when Intensive Therapy is Not Possible. Presented to the ASHA Convention, Chicago, IL.

## References

Elman, R. J. (2011, 2018). Social and life participation approaches to aphasia intervention. In L. LaPointe (Ed.). Aphasia and related neurogenic language disorders (5th ed). N.Y.: Thieme Medical Publishers.

Elman, R. J. (2019). C.A.P.E: 4 Essential, Evidence-Based Categories for Aphasia Assessment and Treatment. [Video Webinar] Oakland, CA. Retrieved from: https://www.speechpathology.com/slp-ceus/course/c-p-e-four-essential-8825

Garrett, K. L., & Beukelman, D. R. (1997). Aphasia Needs Assessment.

Haley, K.L., Womack, J.L., Helm-Estabrooks, N., Caignon, D., McCulloch, K.L., (2010). The Life Interest and Values Cards. Chapel Hill, NC: University of North Carolina Department of Allied Health Sciences.

Hinckley, J.J. (2005). Models of language rehabilitation. In P.J. Eslinger. (Ed.) Neuropsychological Interventions (pp. 182-221). Guilford Publication

Hopper, T. & Holland, A. (1998). Situation-specific training for adults with aphasia: An example. Aphasiology, 12(10), 933-944. Kagan, A. (1998). Supported conversation for adults with aphasia: Methods and resources for training conversation partners. Aphasiology, 12(9), 816-830.

Kagan, A., & Simmons-Mackie, N. (2007). Beginning with the end: Outcome-driven assessment and intervention with life participation in mind. Topics in Language Disorders, 27(4), 309-317. Kagan, A. & Simmons-Mackie, N. (November 2013). Changing the aphasia narrative. ASHA Leader, Nov 18, 6-8.

### References

Kagan A., et al. (2001). Training Volunteers as Conversation Partners Using Supported Conversation for Adults With Aphasia (SCA): A Controlled Trial. Journal of Speech, Language and Hearing Research, (44): 624-638. Kagan, A., Winckel, J., Black, S., Duchan, J.F., Simmons-Mackie, N., & Square, P. (2004). A set of observational measures for rating support and participation in conversation between adults with aphasia and their conversation partners. *Topics in Stroke Rehabilitation*, 11(1), 67-83.

Kagan, A., Simmons-Mackie, N., & Shumway, E. (2018). A set of observational measures for rating support and participation in conversation between adults with aphasia and their conversation partners. Toronto, ON: Aphasia Institute. Kagan, A. (1998). Supported conversation for adults with aphasia: Methods and resources for training conversation partners. Aphasiology, 12(9), 816-830.

Kaye, R.C. & Cherney, L.R. (2017). Script templates: A practical approach to script training in aphasia. Topics in Lang Disorders. 36(2): 136-153.

Sa(2, 1 Jan 135). Koulj R., Lloyd, L., & Anidson, H. (2011). Overview of AAC intervention approaches for persons with aphasia. In Koulj R., Lloyd, L., & Anidson, H. (2011). Overview of AAC intervention approaches for persons with aphasia. In ed.) Workshire, England: Emeraid Group Publishing. Kris Brock, Rajnder Koul, Melland Corwin & Ralf Schoser (2017). A comparison of visual scene and grid displays for people with chronic aphasia: a pilot study to improve communication using AAC, Aphasiology, 31:11, 1282-1360, DDI (20180/2657038.2016.1274874)

Krista M. Wilkinson, Janice Light & Kathryn Drager (2012) Considerations for the Composition of Visual Scene Displays: Potential Contributions of Information from Visual and Cognitive Sciences, Augmentative and Alternative Communication, 28:3, 137-147, DOI: 10.3109/07434618.2012.704522

115

# References

Laska AC, Hellblom A, Murray V, Kahan T, von Arbin M. Aphasia in acute stroke and relation to outcome. J Intern Med 2001; 249:413–422.

249: 113–422. McNaughton, D., & Light, J. (2013). The IPad and mobile technology revolution: Benefits and challenges for individuals who require augmentative and alternative communication. *Augmentative and Alternative Communication*, 29(2), 107– 116. https://doi.org/10.3190/074848.2013.784930
Miechelle L. McKelvey, Hux, K. Dietz, A. & Beukelman, D. R. (2010) Impact of Personal Relevance and Contextualization on Word-Picture Machine by Reogle With Aphasia. American Journal of Speech-Language Pathology, Vol. 19, 22-33. doi:10.1044/1058-0360(2009/08-0021)

Milman, L. (2016). An integrated approach treating discourse in aphasia: Bridging the gap between language impairment and functional communication. Language Disorders, 36, 80-96. Simmons-Mackie, N., & Kagan, A. (2007), Application of the ICF in aphasia. Seminars in Speech & Language, 28, 244-253.

Steele, R & Woronoff, P. (2011)Design challenges of AAC apps on wireless portable devices for persons with aphasia. Perspectives on Augmentative and Alternative Communication. Volume 20, Issue 2: 41-51.

Sabine Heuer (2016) The influence of image characteristics on image recognition: a comparison of photographs and line drawings, Aphasiology, 30:8, 943-961, DOI: <u>10.1080/02687038.2015.1081138</u>

Taylor, S., Wallace, S.J., & Wallace, S.E. (2019) High-Technology Augmentative and Alternative Communication in Poststroke Aphasia: A Review of the Factors That Contribute to Successful Augmentative and Alternative Communication Use. Perspectives of ASHA Special Interest Groups: Volume 4, Isua: 8: 464-473

116

### References

Wallace, S. E. , & Hux, K. (2014). Effect of two layouts on high technology AAC navigation and content location by people with aphasia. Disability and Rehabilitation: Assistive Technology, 9(2), 173–182. https://doi.org/10.3109/17483107.2013.799237 Wambaugh, J., Nessler, C., & Wright, S. (2013). Modified Response Elaboration Training: Application To Procedural Discourse and Personal Recounts. ASLP, Vol 22., 409-425.

World Health Organization (WHO) (2001). International classification for functioning, disability and health (ICF). Geneva, Switzerland: World Health Organization.

Worrall, L., Sherratt, S., Rogers, P., Howe, T., Hersh, D., Ferguson, A., & Davidson, B. (2011)... What people with aphasia want: Their goals according to the ICF. Aphasiology, 25(3), 309-322

Youmans, G. Holland, A., Muñoz, M. & Bourgeois, M. (2005). Script training and automaticity in two individuals with aphasia, Aphasiology, 19:3-5, 435-450.

Youmans, G. & Youmans, S. (2011). Script training treatment for adults with apraxia of speech. American Journal of Speech Pathology & Audiology, 20: 23-37. https://doi.org/10.1044/1058-0360[2010/09-0085]